
# A Comprehensive Guide to Driving a Manual Car Safely and Properly

Driving a manual car can be a daunting task, especially for beginners. But with the right instruction and a little practice, anyone can master the art of shifting gears and driving a manual car safely and properly.

#### **Getting Started**

Before you start driving a manual car, it's important to familiarize yourself with the basics. Here are a few things you need to know:



Safety Driving: How To Drive Manual Car With Safety and Properly: Driver Guide Manual Book by Sonya Young

★ ★ ★ ★ 5 out of 5
Language : English
File size : 17750 KB
Text-to-Speech : Enabled
Enhanced typesetting : Enabled
Print length : 53 pages
Lending : Enabled

Screen Reader



: Supported

- The clutch pedal is located to the left of the brake pedal. It is used to disengage the engine from the transmission, allowing you to change gears.
- 2. The gear shift lever is located in the center of the car. It is used to select the gear that you want to be in.

3. The tachometer is a gauge that measures the engine speed. It is located on the dashboard and is used to help you shift gears at the right time.

#### **Finding the Bite Point**

The bite point is the point at which the clutch starts to engage and the car begins to move. Finding the bite point can be tricky, but it is essential for smooth shifting.

To find the bite point, slowly release the clutch pedal while pressing down on the gas pedal. You will feel the car start to move when the clutch engages. Once you feel the bite point, you can fully release the clutch pedal and begin driving.

#### **Shifting Gears**

To shift gears, first press down on the clutch pedal fully. Then, move the gear shift lever into the desired gear. Finally, slowly release the clutch pedal while pressing down on the gas pedal. You should feel the car smoothly shift into the new gear.

Here are a few tips for shifting gears smoothly:

- 1. Don't rush the shift. Allow the clutch to engage fully before shifting into the next gear.
- 2. Use the tachometer to help you shift at the right time. The ideal shift point is around 2,500-3,000 RPM for most cars.
- 3. Be gentle with the clutch pedal. Avoid releasing it too quickly, as this can cause the car to jerk or stall.

#### **Starting on Hills**

Starting on hills can be a challenge, but it is possible with a little practice. Here are a few tips for starting on hills:

- 1. Apply the parking brake.
- 2. Start the car and put it in first gear.
- 3. Slowly release the clutch pedal until you feel the bite point.
- 4. Gently press down on the gas pedal and release the parking brake.
- 5. Continue driving up the hill.

#### **Driving in Traffic**

Driving a manual car in traffic can be a bit more challenging than driving in open areas. Here are a few tips for driving in traffic:


- 1. Be aware of the cars around you and anticipate their movements.
- 2. Leave plenty of space between you and the car in front of you.
- 3. Use the clutch and gas pedals smoothly to avoid jerking or stalling.
- 4. Don't be afraid to downshift if you need to slow down quickly.

Driving a manual car can be a rewarding experience. It gives you more control over your vehicle and can be more fun than driving an automatic car. With a little practice, anyone can master the art of driving a manual car safely and properly.

#### **Additional Tips**

- Practice makes perfect. The more you drive a manual car, the better you will become at it.
- Don't be afraid to ask for help from a friend or family member who knows how to drive a manual car.
- If you are having trouble, consult your car's owner's manual for specific instructions on how to drive it.

With a little patience and practice, you will be able to drive a manual car safely and properly. So what are you waiting for? Get behind the wheel and start driving!




Safety Driving: How To Drive Manual Car With Safety and Properly: Driver Guide Manual Book by Sonya Young

★ ★ ★ ★ ★ 5 out of 5


Language : English File size : 17750 KB Text-to-Speech : Enabled Enhanced typesetting: Enabled Print length : 53 pages Lending : Enabled Screen Reader : Supported





## Cozy Witch Mystery: A Supernatural Suspense Filled With Magic And Spells

Step Into the Enchanting Realm of Cozy Witch Mystery Prepare to be captivated by the enchanting fusion of cozy and mystical elements...



### How To Breathe Underwater: Unlocking the Secrets of Volute

: Embracing the Enchanting Underwater Realm The allure of the underwater world has captivated human imagination for centuries. From...